# PROFEAM

ATHLETIC TRAINING EQUIPMENT CATALOG



PROTEAM STRONG - Over 5,000 installations and building...

#### **Laminate Color Selection**







927 Folkstone Gray

### THE LAMINATE ADVANTAGE

- Durability
- · Scratch & Dent Resistance
- · Easy to Disinfect



#### Pro-FORM™ Vinyl Colors (CAL133 - Boston Fire Rated tops are available at an up charge. Specify "BF" when ordering)



ABOVE PRINTED COLORS MAY VARY FROM ACTUAL MATERIAL

Hausmann Industries is pleased to present the latest edition of the PROTEAM<sup>TM</sup> catalog, representing the full line of athletic training room furnishings and products focused on the medical and rehabilitation markets. This catalog features innovative designs and product enhancements that meet the evolving roles and changing settings of today's athletic trainer – such as Hausmann's tablet-based facility design program using the MagicPlan<sup>TM</sup> app (see page 7).

For over 15 years, PROTEAM has been the choice of athletic trainers for their training room furnishings. PROTEAM products feature durable, maintenance-free laminate surfaces for years of worry-free use. Our rugged Pro-Form vinyl with two-inch thick high-density foam tops ensures the extra durability needed in high-volume settings. Standard 3mm edging on all taping stations, treatment tables, carts, and cabinetry provides unparalleled durability.

Our modular taping stations fit any space and need. With exceptional versatility, modules can be added, changed, or relocated as necessary. PROTEAM offers a wide range of treatment tables, from traditional open storage tables to cabinet-style tables featuring optional backrests and elevating split legs. Add embossed or debossed logos to any taping station, treatment table or stool to personalize athletic training rooms. Logos are now available on mat platforms, featuring our new PROPRINT<sup>TM</sup> technology.

PROTEAM is the market leader - from taping stations and treatment tables to stools, carts, and cabinets - backed by over 60 years of manufacturing expertise.

PROTEAM STRONG - Over 5,000 installations and building...

- **3-6** Modular Taping Stations
  - 9 Logos
- 10 Treatment and Taping Tables
- 11-12 Cabinet Tables
- 13-15 Split Leg Tables
  - 16 Customization
  - 17 Recovery / Pro-options tables
- **18-19** Specialty Treatment Tables
- 20-21 S&W by Hausmann
- **22-25** Power Treatment and Exam Tables
- 26-29 Mat Platforms
- 30-37 Weights, Racks, and Storage
  - 38 Bolsters & Pillows
- **39-40** Stools
- **41-43** Carts
- **45-48** Cabinets, Lockers, and Wardrobes



# PROTEAM

#### PROTEAM MODULAR TAPING STATIONS:

450

3<sub>mm</sub>

- Upholstered Taping Modules are 36"H or 42"H.
   Storage Modules with laminate tops are 4" lower.
- You can order individual taping or storage modules. See page 6 or go to www.proteamtables.com.
- Durable dowel and glue laminated wood construction for long term structural integrity.
- Self-closing laminate drawer with nylon rollers
- Doors have concealed, adjustable, self-closing 110° Euro-hinges.
- All doors and drawer fronts have 3mm high impact edging.
- · Cabinet backs are finished.
- Taping station end units have side open storage with (1) adjustable shelf.
- Comfortable 2" thick high-density foam upholstered tops are removable without tools.

COLORS: (SEE INSIDE FRONT COVER)
Laminate\* - Natural Oak, Wild Cherry, or
Folkstone Gray

**Upholstery\*** – 10 Pro-Form™ vinyl colors \*Custom laminate and upholstery available

**Upholstered Back** 

and door are on

left when facing

taping station

\*A945 - Door/Drawer Lock

\*99-R - Pullout, drawers,

\*FACTORY INSTALLED



# Reverse side has solid back B. MODEL A9400 Shown as left hand unit (standard configuration) Option A926 Fixed 75° Upholstered Back OPTIONS MODELS A9400, A9401 \*A926 - Fixed 75°

## A. MODEL A9521 2-SEAT TAPING STATION WITH OPTIONS

SHOWN L TO R:

- · A918 Full Extension Pullout
- · A926 Fixed 75° Upholstered Back
- · A923 Set of (3) Drawers
- · A924 Waste Hamper
- · A945 Top Drawer Lock
- · A944 Full Height Doors
- · A946 Lock/Bolt
- · A929 Side Pull-Out Stand

MODEL	LENGTH	DEPTH	HEIGHT
A9521	6'	42"	36"

#### B. MODEL A9400 Single Seat Taping Station

- Full extension pullout for tape storage opens to
  the side.
- Two 8" self-closing laminate drawers with nylon rollers for extra deep storage to the side for easy access to supplies.
- Large side storage compartment with shelf includes door with concealed, adjustable, self-closing 110° Euro-hinges.
- · Left hand configuration is standard.
- Taping station can be configured left or right.
  Please specify for right hand configuration

MODEL	WIDTH	DEPTH	HEIGHT
A9400	28"	42"	36"
A9401	28"	42"	42"

#### A. MODEL A952X 2 Seat modular taping station — 6 Ft. Long

HEIGHT	DEPTH	
36"	36"	
36"	42"	
36"	48"	
42"	36"	
42"	42"	
42"	48"	
	36" 36" 36" 42" 42"	36" 36" 36" 42" 36" 48" 42" 36" 42" 42"

<sup>\*</sup>A926 not available on 36" depth.

#### B. MODEL A953X 3 Seat Modular Taping Station — 10 Ft. Long

MODEL	HEIGHT	DEPTH	
A9530*	36"	36"	
A9531	36"	42"	
A9532	36"	48"	
A9533*	42"	36"	
A9534	42"	42"	
A9535	42"	48"	

<sup>\*</sup>A926 not available on 36" depth.

#### C. MODEL A954X 4 Seat Modular Taping Station — 14 Ft. Long

MODEL	HEIGHT	DEPTH	
A9540*	36"	36"	
A9541	36"	42"	
A9542	36"	48"	
A9543*	42"	36"	
A9544	42"	42"	
A9545	42"	48"	

<sup>\*</sup>A926 not available on 36" depth.

Visit www.proteamtables.com/literature.html for Taping Station Design Templates





C. MODEL A9540





#### D. MODEL A9520-346-24 Quick-ship 2-seat taping station With Hamper

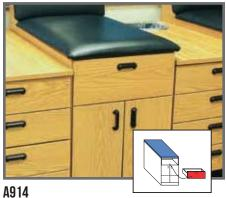


SPECIAL FEATURES:

- Same as A9520 but includes A924 Hamper.
   No other options available.
- This Quick-Ship item is Oak laminate in size shown with choice of 10 Pro-Form™ vinyl colors.

MODEL	LENGTH	DEPTH	HEIGHT
A9520-346-24	6'	36"	36"

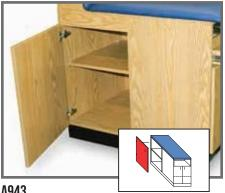
See Common Features on page 3.



EXTRA (1) DRAWER



A918 FULL EXTENSION PULL-OUT



A943
HINGED SIDE ACCESS DOOR



FULL HEIGHT DOORS



**VELCRO WALL PAD,** 24"W x 24"H Shown mounted to wall




FRONT PULL-OUT STAND AND DRAWER
Shown with Option A918



(3) DRAWERS (in lieu of doors)



WASTE HAMPER AND CUTOUT



FIXED 75° UPHOLSTERED BACK, 26"H x 10"D Only available on 42"D or 48"D units

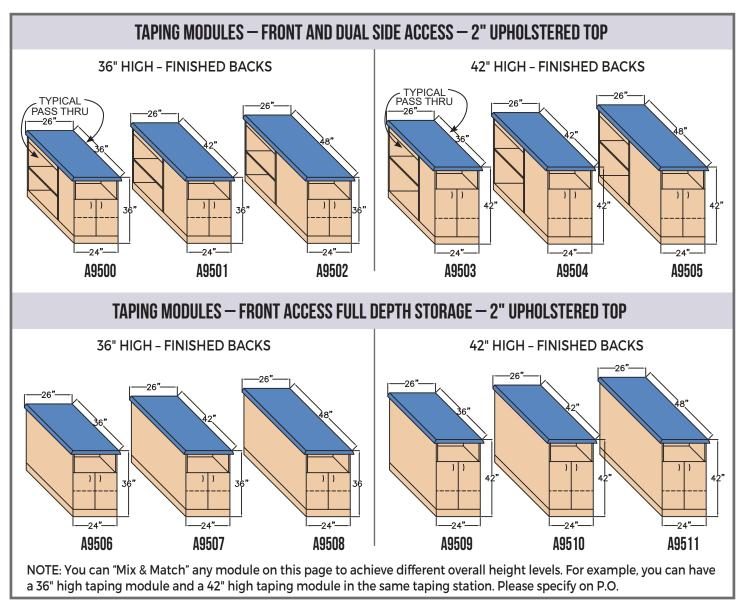


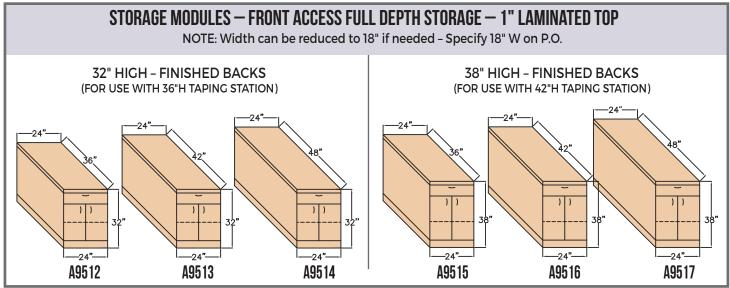
LAMINATE TOP WITH 3MM EDGING



A929<sup>3</sup> SIDE P









# PROTEAM



# PROTEAM





# SHOW YOUR TEAM PRIDE... MAKE YOUR TRAINING ROOM POP!

Brand your equipment with your team logo embossed or debossed onto our heavy duty vinyl upholstery.

It's PROTEAM Tough & Cleanable - unlike silk screening, decals or embroidery.



Debossed logo ▲

Embossed logo







OPTION	DESCRIPTION
A900*	6" Deboss Plate (Stool Tops only)
A901*	12" Deboss Plate
A902	Deboss Logo
A903*	12" Emboss Plate
A904	Emboss Logo ONE Color
A905	Emboss Logo TWO Color
A906	Emboss Logo THREE Color
A907	Emboss Logo FOUR Color
A908	Emboss Logo FIVE Color
-L	Debossed Stool Logo (Stool Tops only)

\* Vector art is preferred for proper logo processing.

Contact your PROTEAM dealer for custom logo ordering information.

Scan QR code for artwork specifications.





Your team logo graphics are permanently embedded into the high pressure laminate surface... so logo will never peel or fade away. Washable, wear resistant and carefree.

Logo can be printed on vertical 24"W x 30"H back panel and/or on 24"W storage cabinet horizontal work surface.

Standard laminate background color is Black HPL, however other background color choices can be used & will match the (10) Pro-Form™ upholstery colors shown on inside front cover.

Contact your dealer for laminate logo ordering information at time of order. Scan the QR code above for artwork specifications.

OPTION	DESCRIPTION
A910*	Laminate Logo Setup Fee
A911	Laminate Logo Wall Plate
A912	Laminate Logo Storage Top

\* Vector art is preferred for proper logo processing. Your team logo graphics can be embedded on sides, door and drawer fronts (See page 16).



TREATMENT TABLES MODELS A9002, A9024, A9041, A9087:

- 30" x 78" upholstered top with comfortable 2" thick high-density foam.
- · High-pressure laminate legs, apron and H-Brace.
- · Enhanced leg hardware system.
- · Legs have protective black vinyl scuff caps.

COLORS: (SEE INSIDE FRONT COVER)

Laminate - Natural Oak or Wild Cherry **Upholstery** - 10 Pro-Form™ vinyl colors

#### **A. MODEL A9087 600 LB. TRAINERS TABLE**

SPECIAL FEATURES:

- · (6) Legs and plywood top for added strength.
- · Laminate shelf with (2) long stretchers.

MODEL	LENGTH	WIDTH	HEIGHT
A9087	78"	30"	31"

MODELS A9002, A9024, A9041, A9087

\*69 - Gas Spring Backrest 0° to 75° 400

\*FACTORY INSTALLED

#### Model A9041 Open storage cabinet

400

#### B. MODELS A9002, A9024, A9041 TREATMENT TABLE

SPECIAL FEATURES:

600



- · A9041 has laminate shelf and open storage
- · Additional sizes available.

MODEL	LENGTH	WIDTH	HEIGHT	
A9024	78"	30"	31"	
A9002 (not shown) same as A9024 w/o shelf				
A9041 (inset)	same as A90	024 w/ope	n storage	

#### **C. MODEL A9093** H-BRACE TAPING TABLE

SPECIAL FEATURE:

· 36" is convenient height for taping.

MODEL	LENGTH	WIDTH	HEIGHT
A9093	48"	27"	36"
•			

#### **D. MODEL A9097** H-BRACE TAPING TABLE WITH END CABINET

SPECIAL FEATURE:

**NEW 27" WIDTH** 

· End facing open storage cabinet.

MODEL	LENGTH	WIDTH	HEIGHT
A9097	48"	27"	36"

#### **ENHANCED LEG HARDWARE SYSTEM** Attach or

detach legs quickly and easily with heavyduty 5/16" bolts into embedded



metal threaded inserts for durable connection. Easily tighten and re-tighten as needed.





TAPING TABLES -MODELS A9093 A9097:





- · H-Brace is recessed into table leg with unique 4-sided "Lock-Tite" joint.
- High pressure laminate legs, apron and
- Legs have protective black vinyl scuff
- Comfortable 2" thick high-density foam upholstered top.

COLORS: (SEE INSIDE FRONT COVER)

Laminate - Natural Oak

Upholstery - 10 Pro-Form™ vinyl colors

**C. MODEL A9093** 

#### A. MODEL A9066 TREATMENT TABLE WITH OPEN SHELF STORAGE







- Open shelf storage, accessible from both sides of the table.
- · Center section has fixed shelves. Left and right sections have (1) adjustable shelf.
- · Comfortable 2" thick high-density foam upholstered tops.
- · Natural Oak, Wild Cherry, or Folkstone Gray laminate.
- · 10 Pro-Form™ vinyl colors (specify).

MODEL	LENGTH	WIDTH	HEIGHT
A9066	78"	30"	31"

#### **B. MODEL A9067 CABINET TREATMENT TABLE**







- · (6) Hinged doors on both sides of table.
- · Storage accessible from both sides of table.
- · Center section has fixed shelves. Left and right sections have (1) adjustable shelf.
- · Comfortable 2" thick high-density foam upholstered tops.
- Natural Oak, Wild Cherry, or Folkstone Gray laminate.
- · 10 Pro-Form™ vinyl colors (specify).

MODEL	LENGTH	WIDTH	HEIGHT
A9067	78"	30"	31"

#### MODELS A9066, A9067, A9073

\*69 - Gas Spring Backrest 0° to 75° (A9066, A9067 center fixed shelves move to head section.)

\*A946 - (1) Lock/Bolt for Double Doors

\*FACTORY INSTALLED





Model A9067 shown with doors open



#### **C. MODEL A9073 CABINET TABLE**









- · (3) Two-door cabinets with laminate interiors and adjustable shelf.
- · Solid finished back.
- · Comfortable 2" thick high-density foam upholstered tops.
- · Natural Oak, Wild Cherry, or Folkstone Gray laminate.
- · 10 Pro-Form™ vinyl colors (specify).

MODEL	LENGTH	WIDTH	HEIGHT
A9073	78"	30"	31"











#### A. MODEL 4839 ORTHOPEDIC/HAND SURGERY TABLE

- · New Lockable slide-out shelf.
- · Shelf is 24"W x 13"D and fully adjustable in depth with locking knob.
- · Two fully enclosed door cabinets.
- Each door cabinet is equipped with (1) adjustable laminate shelf.
- · Concealed, self-closing Euro-hinges.
- · Two all laminate drawers on nylon rollers.
- · 2" High-density urethane foam top.
- · Natural Oak, Wild Cherry, or Folkstone Gray laminate
- · Choice of (10) Pro-Form™ vinyl colors.

MODEL	LENGTH	WIDTH	HEIGHT
4839	78"	30"	31"



#### MODEL 4079, 4143, 4839

- \*07 Nose Cutout
- 23 Paper Dispenser
- 25 Paper Cutter
- 27 Paper Dispenser & Cutter Combo
- 32 Pillow, full size
- **35** Pillow, small
- \*69 Gas Spring Backrest 0° to 75° 1400 (4079 only)
- \*99L Left Hand Table Model
- \*A946 (1) Lock/Bolt for Double Doors

\*FACTORY INSTALLED

#### **B. MODEL 4143** SPACE-SAVER CABINET TREATMENT TABLE

- · Space-Saver Tables meet your needs for a full size table in a compact space.
- · Full width 20" long foot end folds down to reduce table length to 52".
- Positive action locking device allows the foot end to be easily elevated into three positions: 55°, 75°, and 90°.
- · Fully enclosed all laminate cabinet.
- Two hinged doors with 3mm edging.
- Concealed, self-closing Euro-hinges.
- Laminate interiors with (1) adjustable shelf.
- Black laminated plywood base.
- Natural Oak, Wild Cherry, or Folkstone Gray laminate.
- · Choice of (10) Pro-Form™ vinyl colors.

MODEL	LENGTH	WIDTH	HEIGHT
4143	52" - 72"*	24"	31"


<sup>\*</sup> Fully extended

#### C. MODEL 4079 MODALITY TREATMENT TABLE



- · Designed to save time and effort with modality equipment at your fingertips.
- · Spacious upholstered top with 2" high-density urethane foam.
- · Two fully enclosed door cabinets with adjustable shelf.
- Mid-section of table has full extension 10"H x 23 ¾"W equipment compartment.
- · Black laminate base has access holes on both ends and back for cord and plug.
- · Natural Oak laminate only.
- · Choice of (10) Pro-Form™ vinyl colors.

MODEL	LENGTH	DEPTH	HEIGHT
4079	78"	30"	31"







SPLIT LEG TABLES - MODELS A9064, A9065, A9068:

 Extremely versatile and functional split leg design.





- Each padded leg rest can be adjusted and locked into desired angle up to 45° with spring-loaded lock-in lever.
- Comfortable 2" thick high-density foam upholstered tops.

#### COLORS: (SEE INSIDE FRONT COVER)

Laminate - Natural Oak, Wild Cherry or Folkstone Gray

**Upholstery** - 10 Pro-Form™ vinyl colors

#### **OPTIONS**

MODELS A9064, A9065, A9068

\*69 - Gas Spring Backrest 0° to 75° 400 \*99-L - Left hand table (A9068 only)

\*A946 - (1) Lock/Bolt for Double Doors

\*FACTORY INSTALLED

#### A. MODEL A9068 Split Leg Table

SPECIAL FEATURES:

- Six hinged doors with interior shelf offer concealed supply storage.
- · Solid finished back.

MODEL	LENGTH	WIDTH	HEIGHT
A9068	78"	30"	31"

#### B. MODEL A9064 Split Leg Table

SPECIAL FEATURES:

• Six hinged doors with interior shelf on both sides of table.

MODEL	LENGTH	WIDTH	HEIGHT
A9064	78"	30"	31"

#### C. MODEL A9065 Split Leg Table

SPECIAL FEATURES:

 Open shelf storage, accessible from both sides of the table.

MODEL	LENGTH	WIDTH	HEIGHT
A9065	78"	30"	31"

SPLIT LEG TABLES - MODELS A9063, A9088, A9718:

- · Extremely versatile and functional split leg design.
- · Each padded leg rest can be adjusted and locked into desired angle up to 45° with spring-loaded lock-in lever.
- · Comfortable 2" thick high-density foam upholstered tops.

COLORS: (SEE INSIDE FRONT COVER)

**Upholstery** - 10 Pro-Form™ vinyl colors

#### A. MODEL A9063 **SPLIT LEG TABLE**









- · Sliding doors on one side. Solid finished back.
- · Natural Oak, Wild Cherry or Folkstone Gray laminate.

MODEL	LENGTH	WIDTH	HEIGHT
A9063	78"	30"	31"


#### **B. MODEL A9088 6-LEG SPLIT LEG TABLE**











- strength. · Laminate shelf with (2) long stretchers.
- · High-pressure laminate legs, apron and H-Brace.
- · New enhanced leg hardware system.
- · Legs have protective black vinyl scuff caps.
- · Natural Oak or Wild Cherry laminate.

MODEL	LENGTH	WIDTH	HEIGHT
A9088	78"	30"	32"







#### **C. MODEL A9718 ELECTRIC SPLIT LEG TREATMENT TABLE**



- · Durable motorized operation with "hands-free" foot control.
- · Electro-hydraulic cylinders are built into (4) black powder coated steel legs with levelers.
- · Fully enclosed oak laminate cabinet with sliding laminate doors.

MODEL	LENGTH	WIDTH	HEIGHT
A9718	78"	30"	27" - 37"

MODELS A9063, A9088, A9718

\*69 - Gas Spring Backrest 0° to 75° 100

\*99-L - Left hand table (A9063 and A9718.)

\*FACTORY INSTALLED



KNEE AND HIP FLEXION SPLIT LEG SIX LEG TABLE

- · High-pressure laminate legs, apron, and H-Brace.
- · Laminate shelf with (2) long stretchers.
- · New enhanced hardware system
- · Legs have protective black vinyl scuff caps.

MODEL	LENGTH	WIDTH	HEIGHT
A9069	78"	30"	32"



# B. MODEL A9070 Shown with option: 69 - Gas Spring **Backrest**

#### **B. MODEL A9070** KNEE AND HIP FLEXION SPLIT LEG **OPEN STORAGE TABLE**

· Open shelf storage, accessible from both sides of the table.

600

· Full plywood subtop for added strength.

MODEL	LENGTH	WIDTH	HEIGHT
A9070	78"	30"	32"



#### **C. MODEL A9071** KNEE AND HIP FLEXION SPLIT LEG **CABINET TABLE**

- · Six hinged doors with interior shelf offer concealed supply storage.
- · Full subtop for increased strength.

MODEL	LENGTH	WIDTH	HEIGHT
A9071	78"	30"	32"

KNEE AND HIP FLEXION SPLIT LEG TABLES - MODELS A9069, A9070, A9071:

- · Extremely versatile and functional split leg design.
- · Each padded leg rest can be adjusted and locked into desired angle up to 45° with spring-loaded lock-in lever.
- · Each padded leg rest can be adjusted with hip and knee joints locked into 45° angle with easy to operate hinge mechanism.
- · Full plywood subtop for added strength.
- 30" x 78" upholstered top with comfortable 2" thick high-density foam.

#### COLORS: (SEE INSIDE FRONT COVER)

Laminate - Natural Oak, Wild Cherry or Folkstone Gray (Folkstone - A9070, A9071 only)

**Upholstery** – 10 Pro-Form<sup>™</sup> vinyl colors

3<sub>mm</sub>

MODELS A9069, A9070, A9071

\*69 - Gas Spring Backrest 0° to 75° /400 \*99-L - Left hand table (A9071 only)

\*A946 - (1) Lock/Bolt for Double Doors

\*FACTORY INSTALLED

#### YES! HAUSMANN CAN DO THAT!

Hausmann's top priority is customer satisfaction and takes great pride in the ability to customize products to meet specific needs. Custom fabrication from a rough sketch, modifying existing products, sourcing high-pressure laminate or alternate color vinyl are routine requests handled expertly by Hausmann's team of engineers and product specialists. Hausmann can work with you, from start to finish, to make your concept for a product a reality.

Have an idea for a product? Yes, we can!





Design concept based on drawing submitted by the Packers. 3D models and renderings created by Hausmann.



Taping station being pre-assembled in the Hausmann factory.



Finished taping station with custom WilsonArt® Fonthill Pear laminate in the Packers athletic training room.

#### **A. MODEL A9021 RECOVERY TABLE**



- · Foot end of table has a gas-spring elevating leg rest (up to 75°) and a full-extension modality drawer
- · Middle section of table has a side pullout drawer with (4) drying rods.
- Head section of table has (2) hinged doors with interior adjustable shelf offering concealed storage.
- · Finished laminate back.
- Table can be used as a traditional treatment table with elevating backrest by reversing the
- · Grommet holes in foot section of table and in black laminate base allow for easy cord management.
- · 2" thick high-density foam upholstered tops.
- 3mm high-impact PVC edges on all door and

COLORS: (SEE INSIDE FRONT COVER)

Laminate - Natural Oak and Wild Cherry **Upholstery** – 10 Pro-Form<sup>™</sup> vinyl colors

MODEL	LENGTH	WIDTH	HEIGHT
A9021	78"	30"	31"

MODELS A9021, A9075, A9078

\*A945 - Drawer Lock

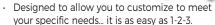
\*A946 - (1) Lock/Bolt for Double Doors

\*99L - Left Hand Table

\*FACTORY INSTALLED

#### **B. PRO-OPTIONS TABLE**





- Choose your cabinet style open cabinets on both sides of table or cabinets on one side of table with solid back.
- Add optional elevating split leg feature and/or gas-spring backrest.
- Customize each compartment with any of five possible options (some restrictions).
- 2" thick high-density foam uphostered tops.
- · 3mm high-impact PVC edges on all doors and drawer fronts.

COLORS: (SEE INSIDE FRONT COVER)

Laminate - Natural Oak and Wild Cherry Upholstery - 10 Pro-Form™ vinyl colors

MODEL	LENGTH	WIDTH	HEIGHT
A9075	78"	30"	31"
A9078	78"	30"	31"

#### † NOTES (for A9075 Open Cabinet Table)

- · Head section of table has offset support (not open pass-thru compartment - only option available is A962 Double Doors).
- · If A965 or A966 Drawer option is selected, opposite side will be solid panel.

# **A. MODEL A9021** Shown as right hand table (standard configuration) Shown with option: 32 - Pillow



#### STEP 1 - Choose your cabinet style (standard configuration is flat top):

· A9075 - Open Cabinet Both Sides†

· A9078 - Cabinet with Solid Back

STEP 2 - Choose your top options:



69 -Gas Spring Backrest, 0° to 75°



A961 -Elevating Split Legs

#### STEP 3 – Customize your compartments with any of the following options (standard compartment configuration is open with (1) adjustable shelf)











- A962 Double Doors (includes (1) adjustable shelf)
- A963 Pass-Thru Modality Drawer (A9075 only - includes 2 grommets for electrical cord management)
- · A964 Modality Drawer (A9078 only - includes 2 grommets for electrical cord management)
- · A965 2-Drawers†
- · A966 3 Drawers†

#### **A. MODEL 7650** PORTABLE TREATMENT/SIDELINE TABLE

- · 2½" thick multi-layered semi-firm foam.
- · Comfortable PVC-free heavy-weight urethane upholstery.
- · Lightweight aluminum frame weighs only 30 lbs.

600

- · Push-button height adjustment.
- · Includes adjustable face cradle with ultra soft face cushion, arm sling, and carry bag with shoulder strap.
- · Spacious 73" long x 28" wide top.
- · Height adjustable from 24" to 32".
- · Removable 2" Turf Pad (Set of 4) included for outdoor use.

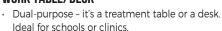
MODEL	COLOR	
7650-751	Black PVC-Free Urethane	
7650-752	Blue PVC-Free Urethane	
	7650-751	7650-751 Black PVC-Free Urethane







#### **B. MODEL 4082** COMBINATION TREATMENT/ WORK TABLE/DESK



- 2" thick removable reversible urethane foam pad with nylon reinforced vinyl cover.
- · Top pad has straps and can hang vertically on table when not in use.
- · Folkstone Gray high pressure laminate sub-top with black 3mm edging.
- · Long stretcher offset to the back for easy access when sitting.
- · Pad is Blue on one side and Gray on reverse side with 2" Gray border.
- · Custom laminate and upholstery color choices available for contract orders of 10 or more tables.

MODEL	LENGTH	WIDTH	HEIGHT
4082	72"	24"	32"

#### PAULTAU

#### FOR MODELS 4082, 4075

- \*00 Special Table Height (for 4082 only)
- \*04 Table Safety Strap
- \*07 Nose Cutout (for 4075 only)
- 27 Paper Dispenser & Cutter Combo
- 32 Pillow, full size
- 35 Pillow, small

\*FACTORY INSTALLED



#### **C. MODEL 4075** WALL FOLDING TREATMENT/CHANGING TABLE





- · Fold-away design saves floor space.
- · 2" high-density foam upholstered top.
- Sturdy, floor-supported wall mounting plate for added strength.
- · (2) folding high pressure laminate legs.
- · Projects only 8" when folded.
- · Wall fasteners not included.
- · Natural Oak laminate
- 10 Pro-Form™ vinyl upholstery colors.

MODEL	LENGTH	WIDTH	HEIGHT
4075	72"	24"	31"

#### A. MODEL 4061 TWO-PERSON TAPING TABLE / Convertible treatment table

- 500 3mm
- · Solid (1) piece construction (not modular).
- (2) Padded taping sections 26" wide x 34" deep x 36" high with (1) removable middle top pad.
- Just add middle pad to convert taping table into a treatment table.
- (3) Storage sections with oak laminate interiors and shelf.
- $\cdot$  (1) Center drawer on nylon rollers.
- Doors have concealed, adjustable, self-closing Euro-hinges.
- · Comfortable 2" thick high-density foam tops.
- 3mm high impact PVC edges on all door and drawer fronts.

COLORS: (SEE INSIDE FRONT COVER)

Laminate - Natural Oak

**Upholstery** - 10 Pro-Form™ vinyl colors

MODEL	LENGTH	WIDTH*	HEIGHT
4061	74"	34"	36"

<sup>\*</sup>width of cabinet is 30"

#### OPTIONS

MODELS 4061, 4062

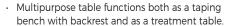
\*A945 - Drawer Lock

\*A946 - (1) Lock/Bolt for Double Doors

\*FACTORY INSTALLED

#### B.MODEL 4062 Convertible Taping Bench/ Treatment Table





- To use as a taping bench, raise the gas-spring padded backrest up to 75° with recessed control handles on each side of the table.
- Just lower the backrest and the table quickly converts into a full-length treatment table.
- Convenient front full extension pullout for taping supplies.
- Doors have concealed, adjustable, 110° self-closing Euro-hinges.
- (2) 21"W x 24"D open storage sections with adjustable shelves allow access from either side of the table.
- 2" thick high-density foam tops in (3) sections
   32"L seating section, 30"L elevating middle section, and 15"L head section.
- 3mm high impact PVC edges on all door and drawer fronts.

COLORS: (SEE INSIDE FRONT COVER)

Laminate - Natural Oak

**Upholstery** - 10 Pro-Form<sup>™</sup> vinyl colors

MODEL	LENGTH	WIDTH	HEIGHT
4062	78"	27"	34"





#### S&W TREATMENT TABLES:

- Natural wood finish is standard on all S&W Tables.
- H-Brace Tables have triple-bolted, solid hardwood legs.

450

- Cabinet tables are quality hardwood plywood and veneer construction.
- Extra-firm 2" high-density foam tops with rounded corners for comfort.

#### COLORS: (SEE INSIDE FRONT COVER)

**Upholstery** – 10 Pro-Form™ vinyl colors

MODEL		LENGTH	WIDTH	HEIGHT
ATT2472	10	72"	24"	31"
ATT2478		78"	24"	31"
ATT2772		72"	27"	31"
ATT2778		78"	27"	31"
ATT3072		72"	30"	31"
ATT3078		78"	30"	31"

#### **OPTIONS**

**AFW** - Finished Wood Shelf

AU - Upholstered Shelf

27 - Paper Dispenser/Cutter Combo

\*69 - Gas Spring Backrest 0° to 75°
(N/A on 24"W Tables)

\*A946 - (1) Lock/Bolt for Double Doors

\*FACTORY INSTALLED

#### A. MODEL ATT314

SPECIAL FEATURES:

- Four door cabinet with center divider and one adjustable shelf on each side.
- · Leg levelers for uneven floors.
- · Satin finish wire pulls.

MODEL	LENGTH	WIDTH	HEIGHT
ATT314	72"	30"	31"



#### B. MODELS ATT385, ATT386

SPECIAL FEATURES:

- Includes 30" long Gas Spring Backrest, 0° to 75°, as standard feature.
- Includes full-width AU upholstered shelf.

MODEL	LENGTH	WIDTH	HEIGHT
ATT385	72"	30"	31"
ATT386 (not shown	n) 78"	30"	31"



AFW Wood Shelf

**AU Upholstered Shelf** 



600



#### A. MODEL AT810 Whirlpool table

- 300 LBS
- Natural finish hardwood table with Oak HPL marine grade plywood top and steps.
- · Water-resistant urethane finish.
- · Leg levelers for uneven floors.
- 47" wide x 32" deep available for 22", 24" and 26" whirlpools.
- Please specify manufacturer, model number and size and height of tank when ordering.
   Custom sizes available.

We add approximately 1 4" to the width of the tank as a clearance factor.

MODEL	LENGTH	WIDTH	HEIGHT
AT810	47"	32"	Variable

O/A footprint including steps is 56"L x 42"W

#### MODEL AT815 Whirlpool table with Cabinet



- Same as AT810 but includes 2 shelf cabinet on backside of table as shown on Model AT825.
- · Shelf dimensions are 35"W x 12"H x 9"D.

MODEL L	ENGTH	WIDTH	HEIGHT
AT815 (not shown)	47"	32"	Variable
O/A footprint inclu	ding step	s is 56"L x	42"W

#### MODEL AT820 Whirlpool table featuring Starboard® St top



- Same as AT810 but with StarBoard® ST top and steps.
- StarBoard® ST is a high-density polyethylene sheet which is waterproof and scratch-resistant and features a textured surface.
- · Standard color is Sanshade.

MODEL I	LENGTH	WIDTH	HEIGHT
AT820 (not shown)	47"	32"	Variable

O/A footprint including steps is 56"L x 42"W

#### B. MODEL AT825 WHIRLPOOL TABLE FEATURING STARBOARD® ST TOP WITH CABINET



- · Starboard® ST top and steps standard.
- StarBoard® ST is a high-density polyethylene sheet which is waterproof and scratch-resistant and features a textured surface.
- · Standard color is Sanshade as shown.
- · Includes 2 shelf cabinet on backside of table.

MODEL	LENGTH	WIDTH	HEIGHT
AT825	47"	32"	Variable

O/A footprint including steps is 56"L x 42"W





**B. MODEL AT825** 





#### POWER TABLES – MODELS 4718, 4719:

- Heavy-duty, motorized hydraulic Hi-Lo system with 10" lift stroke.
- Electrically activated hydraulic cylinders are built into (4) corner telescoping legs.
- Legs are black powder-coated and equipped with levelers for uneven floors.
- "Hands-free" foot control operation.
- · Vinyl upholstered tops with 2" high-density urethane foam.
- · Hospital grade plug.
- · 110V, 60Hz, 2.4 amps.
- · Available option: 27 Paper Dispenser & Cutter

COLORS: (INSIDE FRONT COVER) Upholstery - 10 Pro-Form™ vinyl colors.

#### A. MODEL 4719 HI-LO POWER PLINTH TABLE WITH SHELF

SPECIAL FEATURES:

- · Bariatric 600 lb. lift capacity.
- Motorized table elevates from 27" to 37" high.
- Oak laminate apron with black laminate storage shelf.

MODEL	LENGTH	WIDTH	HEIGHT
4719	78"	30"	27"-37"

#### **B. MODEL 4718** HI-LO "EXTRA LONG" TRAINERS TABLE



SPECIAL FEATURES:

- · Motorized table elevates from 27" to 37" high.
- Extra-long 84" x 30" wide upholstered top is ideal for taller athletes.
- Fully enclosed Oak laminate cabinet with (4) drawers and sliding door storage.
- Optional #69 30"L Gas Spring Backrest.

MODEL	LENGTH	WIDTH	HEIGHT
4718	84"	30"	27"-37"

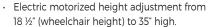
#### C. MODEL 4710 **ALL-PURPOSE HI-LO** TREATMENT TABLE











- · "Hands-free" foot control operation.
- · Adjustable 26" long headrest has dual gas spring operation and single lever activation.
- · Headrest raises to 83°. Lowers to 40° below flat.
- Base has 4 ½" clearance for most patient hoists.
- · Steel frame with powder coated cream finish. · Stocking upholstery vinyl color is Dove Gray.
- · Retractable locking casters with lever activation.
- · Includes paper dispenser and cutter.
- · 110V, 60 Hz, 3.15 Amps.

MODEL	LENGTH	WIDTH	HEIGHT
4710	78"	28"	18 ½" - 35"



POWERMATIC® TREATMENT TABLES — MODELS 4746, 4747, 4750, 4756, 4757 :







- The Powermatic® electro-mechanical drive mechanism provides an infinite number of height positions.
- Patients can mount or dismount without a footstep. You can work faster and more efficiently without back strain or fatigue.
- · 2" High-density urethane foam vinyl top.
- · "Hands free" foot control operation.
- · Includes Paper Dispenser and Cutter.
- · Hospital grade plug.
- · 110V, 60Hz, 3.5 Amps. U.L. Listed.
- New contoured black base plate with
   (4) levelers and satin aluminum trim.

#### COLORS: (INSIDE FRONT COVER)

Laminate - Folkstone Gray 4746, 4747 only: choice of any high pressure laminate solid color or woodgrain

Upholstery - 10 Pro-Form™ vinyl colors.

#### **OPTIONS**

FOR MODELS 4746, 4747, 4750, 4756, 4757:

- \*04 Table Safety Strap
- \*07 Nose Cutout (4750 only)
- \*15 (1) Safety Rail (4746, 4747 only) (Order [2] #15 if both sides)
- **32** Pillow, full size
- **35** Pillow, small
- \*99L Left Hand Table Model

\*FACTORY INSTALLED



# A. MUDEL 4/46 POWERMATIC® TREATMENT TABLE WITH GAS-SPRING BACKREST



SPECIAL FEATURES:

- Gas-spring pneumatic 30" backrest elevates to  $75^{\circ}$  with new lever control on both sides.
- Power height adjusts from 26" to 38".
- · (2) laminate drawers on nylon rollers.
- · Hinged door storage compartment.
- · Shipped fully assembled.

MODEL	LENGTH	WIDTH	HEIGHT
4746	76"	27"	26"-38"

# MODEL 4747 (not shown) POWERMATIC® TREATMENT TABLE WITH POWER BACKREST

 Same as Model #4746 except power 30" backrest can be elevated automatically to 75° with foot control.

MODEL	LENGTH	WIDTH	HEIGHT
4747	76"	27"	26"-38"



#### B. MODEL 4750 Powermatic® Table With Flat Top



SPECIAL FEATURES:

 Power height adjustment from 19" wheelchair height to 31" high.

MODEL	LENGTH	WIDTH	HEIGHT
4750	76"	27"	19"-31"

# C. MODEL 4756 POWERMATIC® TABLE WITH GAS-SPRING BACKREST

SPECIAL FEATURES:

- Power height adjustment from 19" wheelchair height to 31".
- Gas-spring pneumatic 30" backrest elevates to 75° with new lever control on both sides.

MODEL	LENGTH	WIDTH	HEIGHT
4756	76"	27"	19"-31"



# MODEL 4757 (not shown) POWERMATIC® TABLE WITH POWER BACKREST

 Same as Model 4756 except Power 30" backrest elevates to 75° with foot control.

MODEL	LENGTH	WIDTH	HEIGHT
4757	76"	27"	19"-31"





HI-LO SECTIONAL TABLES -MODELS 6071, 6074:



- "Hands-free" foot control operation.
- Open base allows closer access to patient.
- Powder coated heavy duty steel frame · Quiet and stable, single column actuator
- adjusts from 24" to 33" H.
- Single column actuator saves space, no top shift when elevating.
- Hospital grade power cord.
- 100V-240V, 50/60Hz, 3.15 Amps

#### A. MODEL 6071 2-SECTION HI-LO TREATMENT TABLE WITH ARMRESTS AND ADJUSTABLE GLIDES

SPECIAL FEATURES:

- · 2-Section Power Table can be used for a wide variety of purposes.
- · Folding armrests for extra patient comfort.
- · Includes paper dispenser (factory installed).
- 2-Section top is 75" L x 28" W with 2" thick high density foam.
- · Head/Backrest is 25" L x 28" W & elevates up to 67° with dual release friction lock.
- · Adjustable glides allow for easy leveling.
- · Agate Blue vinyl upholstery.

#### **B. MODEL 6074 3-SECTION MOBILE HI-LO** TREATMENT TABLE WITH LOCKING CASTERS

SPECIAL FEATURES:

- · 3-Section Power Table can be used for a wide variety of purposes.
- · (4) 3" diameter, swiveling and locking casters.
- · 3-Section top is 78" L x 28" W with 2" thick high density foam.
- · Contoured face/nose cutout in head section.
- · Head section, 19" L x 28" W adjusts from flat to 90° below horizontal.
- · Middle section, 21" L x 28" W is stationary.
- · Leg/Backrest section, 38" L x 28" W, elevates up to 70° with dual release friction lock.
- · Agate Blue vinyl upholstery.

MODEL	LENGTH	WIDTH	HEIGHT
6074	78"	28"	24"-33"





- · Multi-position table can be used for a wide variety of therapy and treatment functions.
- · 76"L x 27"W 3-section 1 ½" thick high density gray vinyl top features contoured face/nose cutout in head section
- Motorized height adjustment from 19" wheelchair height to 37"H.
- "Hands-free" foot control operation.
- Adjustable head section, 15" x 27", raises up to 45° and lowers down to 90° below horizontal.







- · 22"L x 27"W Middle seat section is
- 39"L x 27"W Leg/Backrest section raises easily up to 73° with sturdy friction locking device and dual release handles.
- Top sections have welded steel support frames.
- Includes (4) 3" diameter swiveling casters with locking brakes.
- · 110V, 60 Hz, 1.8 amps. U.L. Listed.

MODEL	LENGTH	WIDTH	HEIGHT
6053	76"	27"	19"-37"



MAXIMUM VALUE EXAM TABLES -SERIES 4420, 4421, 4423, 4424:







- Removable vinyl top pad attached with VELCRO® brand fasteners.
- · Contoured padded head section.
- Backrest is pneumatic air-spring with dual adjustment controls from 0° to 75°.
- · Built-in front safety tread footstep.
- Sliding legrest extension with removable pad attached with VELCRO® brand fastaners
- Heavy duty concealed stirrups adjust in length and are laterally adjustable in (4) positions. Vinyl coated heelrests.
- · Paper dispenser and paper cutter.
- Hospital grade duplex outlet.
   Note: LD models do not have outlet.
- · Black laminate base with leveling legs.

#### COLORS: (SEE INSIDE FRONT COVER)

Laminate - Folkstone Gray

**Upholstery** - 10 Pro-Form™ vinyl colors

#### OPTIONS

FOR SERIES 4420, 4421, 4423, 4424

\*15 - (1) Safety Rail (Order [2] if both sides)

\*091 - Pelvic Tilt (Controls on both sides)

\*097 - Stainless Steel Pan & Cutout

\*FACTORY INSTALLED

#### A. SERIES 4423, 4424

SPECIAL FEATURES:

• (2) Drawers in front and (3) drawers on side as shown.

MODEL	LENGTH	WIDTH	HEIGHT	
4423	55" - 71"	26"	33"	
4423-LD	Same bu	Same but less Duplex outlet		
4424	Left Hand Table			
4424-LD	Same but less Duplex outlet			

#### **B. SERIES 4420, 4421**

SPECIAL FEATURES:

 (2) Drawers in front and (1) door on side with shelf as shown.

MODEL	LENGTH	WIDTH	HEIGHT
4420	55"- 71"	26"	33"
4420-LD	Same but less Duplex outlet		
4421	Left Hand Table		
4421-LD	Same bu	t less Dup	lex outlet





### A. SERIES 1440 DUAL LIFT POWERMATIC® MAT PLATFORMS

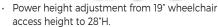












- Two direct drive, synchronized lift mechanisms for unsurpassed power.
- Black laminate base with satin aluminum trim and levelers.
- Tear resistant, seamless nylon-reinforced vinyl upholstered top with 2" high-density urethane foam padding for comfort and rounded corners for safety.
- · "Hands-free" foot control.
- · Hospital grade plug.
- · 110V, 60Hz, 2.8 Amps. U.L. Listed

MODEL	WIDTH	LENGTH	HEIGHT
1440-46-113	4'	6'	19"- 28"
1440-46-119	4'	6'	19"- 28"
1440-47-113	4'	7'	19"- 28"
1440-47-119	4'	7'	19"- 28"
1440-57-113	5'	7'	19"- 28"
1440-57-119	5'	7'	19"- 28"
1440-68-113	6'	8'	19"- 28"
1440-68-119	6'	8'	19"- 28"

You must s	specify u	pholstery	y color with order.	
------------	-----------	-----------	---------------------	--





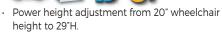
#### B. SERIES 1441 Econo electric hi-lo mat platforms











- Two direct drive, synchronized lift mechanisms for greater power. 600 lbs. patient lift capacity.
- Tear resistant, seamless nylon-reinforced vinyl upholstered top with 2" high-density urethane foam padding for comfort and rounded corners for safety.
- · Sturdy black laminate base with leveling legs.
- · "Hands-free" foot control.
- · Hospital grade plug.
- · 110V, 60Hz, 1.3 Amps.

MODEL	WIDTH	LENGTH	HEIGHT
1441-46*	4'	6'	20"-29"
1441-47*	4'	7'	20"-29"
1441-57*	5'	7'	20"-29"

You must specify upholstery color with order.

#### B. MODEL 1441-47-119





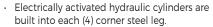
- · "Hands-free" foot control.
- Seamless nylon-reinforced vinyl is wear and tear resistant.
- · 2" High-density urethane foam vinyl top.
- Steel frame and 4 corner legs have durable black powder coat finish.
- · Legs have levelers for uneven floors.
- 4-Leg "open" design is patient sling-lift accessible on all four sides.
- · Hospital grade plug.

COLORS: (SEE PAGE 24)
Upholstery – 113 Blue, 119 Gray,
121 Green, 122 Black

You must specify upholstery color with order.

#### A. SERIES 1427 Bariatric mat platforms





- Motorized lift system can securely lift 750 lbs. from 20" wheelchair height to 30" high.
- · "Hands-free" foot control operation.

MODEL	WIDTH	LENGTH	HEIGHT
1427-46*	4'	6'	20"-30"
1427-47*	4'	7'	20"-30"
1427-57*	5′	7'	20"-30"
1427-68*	6'	8'	20"-30"

#### B. SERIES 1428 Electric Hi-lo mat platform With Powerback

SPECIAL FEATURES:

- Electrically activated hydraulic cylinders built into each of 4 corner legs with 750 lbs. patient weight capacity.
- Wheelchair Accessible Elevates smoothly from 21" wheelchair height to 31" H.
- Electric backrest can lift and elevate the back of an immobile patient. Backrest lift capacity is 400 lbs. Backrest adjusts from 1° to 70°.
- "Hands free" foot control operation for backrest and height adjustment.
- Ready for Use Ships fully assembled ready for use. Just Plug it in and Good to Go!

MODEL	WIDTH	LENGTH	HEIGHT
1428-47	4'	7'	21"-31"
1428-57	5'	7'	21"-31"



#### C. SERIES 1429 Bariatric 1100 LB. Capacity Heavy-Duty Mat Platform



- Electrically activated hydraulic cylinders are built into each (4) corner steel leg.
- Motorized lift system can securely lift 1100 lbs. from 20" wheelchair height to 30" high.
- · Static load tested to 4400 lbs.
- · Seamless nylon reinforced vinyl is tear resistant.
- · Plywood reinforced subtop for added strength.

MODEL	WIDTH	LENGTH	HEIGHT
1429-57	5'	7'	20"-30"
1429-68	6'	8'	20"-30"





UPHOLSTERED MAT PLATFORMS — MODELS 1412, 1420, 1421:









- · 2" Thick high-density urethane foam.
- Upholstered in seamless heavy duty, tear-resistant nylon-reinforced vinyl.
- · High pressure laminate finish on all exterior surfaces.
- 18" height is convenient for therapist and wheelchair accessible for patient.

#### COLORS:

**Laminate** - 346 Natural Oak or 927 Folkstone Gray

**Upholstery** - 4 nylon-reinforced vinyl colors You must specify laminate and upholstery color with order.











#### A. SERIES 1412 Upholstered mat platforms

SPECIAL FEATURES:

 All models have (6) legs for increased strength and stability (1412-46 has 4 legs).

MODEL	WIDTH	LENGTH	HEIGHT
1412-46	4'	6'	18"
1412-47	4'	7'	18"
1412-57	5'	7'	18"
1412-68	6'	8'	18"

#### B. MODELS 1420, 1421 Space Saver mat Platform

SPECIAL FEATURES:

- · Fold-away design saves floor space.
- · Sturdy, floor-supported mounting plate.
- · Three folding high pressure laminate legs.
- · Wall fasteners not included.

MODEL	WIDTH	LENGTH	HEIGHT
1420	4'	7'	18"
1421	5′	7'	18"

(projects 8" when closed)



#### C. MODELS 1418, 1419 Bariatric Space-Saver Therapy Platform









- · Six high pressure laminate legs.
- · 2" thick high-density foam top.
- · 1000 lbs. patient weight capacity.
- Laminate: 346 Natural Oak (shown) or 927 Folkstone Gray.
- Upholstery: Choice of (10) Pro-Form<sup>™</sup> Vinyl Colors.

MODEL	LENGTH	WIDTH	HEIGHT
1418	78"	30"	18"
1419	78"	36"	18"



#### B. SERIES 1425 Crank Hydraulic Mat Platforms










- Durable, super-strength crank hydraulic system can lift 750 lbs. from 20" wheelchair height to 30" high.
- Easy-to-use hand crank height adjustment with fold away handle.
- Hydraulic cylinders are built into each (4) corner steel leg.
- · Seamless reinforced vinyl is tear resistant.
- Steel frame is durable black powder coated finish
- · 2" High-density urethane foam top.
- · Legs have levelers for uneven floors.
- 4-Leg "open" design is patient sling-lift accessible on all four sides.

MODEL	WIDTH	LENGTH	HEIGHT
1425-46*	4'	6'	20"-30"
1425-47*	4'	7'	20"-30"
1425-57*	5'	7'	20"-30"
1425-68*	6'	8'	20"-30"

You must specify upholstery color with order.





#### SERIES 5580 Hugger® Gold-Line Wrist and Ankle Weights

- Vinyl weights color-coded and weight imprinted for ease of use.
- Extra long 17" strap with hook and loop fasteners allows you to double-strap weight in place for added security.
- Heavy-duty stitching assures greater strength and longevity.
- · Extra-large brass hanging grommet.
- All weights 6 lbs. and over have (2) grommets & (2) straps with hook and loop fasteners and (6) vertical pockets.
- All weights are filled with smooth nonabsorptive steel pellets for comfort.
- Hugger® weights are hygienically sealed in individual plastic protective packages.
- Hugger® weights are sold individually or in sets.





Each weight is factory sealed.
All weights are sold individually or in sets.



MODEL	LBS.	COLOR	
5580-05	1/2	Tan	
5580-1	1	Blue	
5580-15	1½	Olive	
5580-2	2	White	
5580-25	2 ½	Red	
5580-3	3	Gold	
5580-4	4	Turquoise	
5580-5	5	Black	
5580-6	6	Tan	
5580-7	7	Blue	
5580-75	7 ½	Orange	
5580-8	8	Tan	
5580-9	9	Green	
5580-10	10	Brown	
5580-12	12	Black	
5580-150	15	Black	
5580-200	20	Tan	



### MODEL 5581 (not shown) SET OF 16 HUGGER® WEIGHTS



Consists of: (2) each of 1 lb., 1 ½ lb., 2 lb., 2 ½ lb., 3 lb., 4 lb., 5 lb. and (1) each of 7 ½ lb. and 10 lb.

MODEL	TYPE
5581	Set of (16) Hugger® Weights

### MODEL 5588 (not shown) SET OF 5 HUGGER® WEIGHTS



Consists of: (1) each of 1 lb., 2 lb., 3 lb., 4 lb., and 5 lb.

MODEL	TYPE	
5588	Set of (5) Hugger® Weights	

#### **VINYL COATED DUMBBELLS**



MODEL	LBS.	COLOR
5510-V	1	Pink
5511-V	2	Aqua
5512-V	3	Plum
5513-V	4	Grape
5514-V	5	Teal-Green
5515-V	6	Burnt Orange
5516-V	7	Bluish Green
5517-V	8	Burgundy
5518-V	9	Blue
5519-V	10	Ebony Black

# MODEL 5505 Sold as sets or individually Weight is embossed on each end

## MODEL 5502 (not shown) SET OF 6 VINYL DUMBBELLS



MODEL	CONSISTS OF		
5502	(2) each 1 lb. through 3 lb.		

### MODEL 5503 (not shown) SET OF 5 VINYL DUMBBELLS





MODEL	CONSISTS OF	
5503	(1) each 1 lb. through 5 lb.	

#### MODEL 5505 Set of 10 vinyl diimbreils



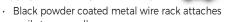
021 01 1	O TITLE DOMEDDELLO
MODEL	CONSISTS OF
5505	(1) each 1 lb. through 10 lb.





#### A. MODEL 5555 ECONOMY WALL DUMBBELL RACK





- easily to any wall.

  (10) hooks are graduated in size to hold 1 to
- 10 lb. vinyl coated dumbbells.

MODEL	HEIGHT	WIDTH	DEPTH
5555	53 ¼"	10"	3 ½"

# B. MODEL 5555-100 ACCESSORIZED WALL DUMBBELL RACK

CONSISTS OF

(1) 5555 rack, (1) 5505 set of (10) Dumbbells

#### C. MODEL 5576 Dumbbell Wagon





- · Oak laminate finish on all surfaces.
- Upper 34 ½" x 22 ½" tray work surface accommodates up to (20) various size dumbbells.
- · Lower storage shelf with vertical divider.
- · Can store weights and accessories.
- · 3" diameter heavy duty casters.

MODEL	LENGTH	WIDTH	HEIGHT
5576	39"	24"	32"

#### MODEL 5576-100 Accessorized Dumbbell Wagon



CONSISTS OF

E. MODEL 5545

5576 with (2) 5505 sets of (10) Dumbbells each



# MODEL 5539 (not shown) SET OF 3 EXERCISE WEIGHT BARS



- A series of 1 to 3 lb. easy-to-grip color-coded 36" long weighted bars.
- · Ideal for geriatric and nursing home use.
- Features built-in hanger end cap on one end and anti-roll end cap on other end.

MODEL	CONSISTS OF	
5539	(1) each 1 lb., 2 lbs., 3 lbs.	

#### D. MODEL 5541 Set of 5 exercise weight bars



- A series of 1 to 5 lb. easy-to-grip color-coded 36" long weighted bars.
- · Ideal for rehabilitation exercise activity.
- Features built-in hanger end cap on one end and anti-roll end cap on other end.

MODEL	CONSISTS OF
5541	(1) each 1 lb., 2 lbs., 3 lbs., 4 lbs, 5 lbs.

#### E. MODEL 5545 "SOFT-BALL" WEIGHTS, SET OF 6



- · Each 5" ball can be gripped with one hand.
- PVC exterior, anti-slip, color-coded, inflatable with sealed weight pellets.

MODEL	CONSISTS OF
5545	(1) each 1.1 lbs., 2.2 lbs., 3.3 lbs.,
	44 lbs 55 lbs, and 66 lbs







All weights and dumbbells shown must be ordered as accessories

#### A. MODEL 5570 **WEIGHT RACK**







- · Almond coated pegboard on both front and back side.
- · Natural Oak laminate base and frame.
- · Includes (11) pegboard safety hooks.
- · 2" diameter swiveling easy-rolling casters.

MODEL	WIDTH	DEPTH	HEIGHT
5570	24"	18"	57"

#### **MODEL 5570-100 ACCESSORIZED WEIGHT RACK**



CONSISTS OF

(1) 5570 rack, (1) 5581 Set of (16) Hugger® Weights

#### **B. MODEL 5565** "COMBO" WEIGHT/ **DUMBBELL MOBILE RACK**







- · Almond pegboard panel on front of rack for storage of optional Hugger® Weights, includes (11) hooks.
- Black laminate panel on back equipped with hooks for (20) dumbbells.
- Oak laminate frame & base.
- 3" diameter swiveling, easy-rolling casters.

MODEL	WIDTH	DEPTH	HEIGHT
5565	24"	18"	57"

#### MODEL 5565-100 ACCESSORIZED COMBO RACK



MODEL **CONSISTS OF** 

5565 Rack, (1) 5581 Set of (16) Hugger® Weights, (2) 5505 Sets of (10) Dumbbells each

#### **MODEL 5571** PEGBOARD HOOKS



Set of (11) additional Pegboard Hooks with ball tip ends for safety.

MODEL	LENGTH	QUANTITY	
5571	4"	11	

#### COMMON FEATURES

LATEX-FREE RESISTIVE EXERCISE BANDS:




- For multi-functional exercise use.
- Bands are 50 yds. long x 4" wide. Supplied in dispensing box.
- Available in (5) color-coded resistance
- Non-slip, non-latex elastomer.
- · No powder, no odor.
- · Use this clinically tested allergen-free safer alternative.

#### C. MODEL 5531 SET OF (5) REP BANDS™



Consists of the following:

LEVEL	COLOR	
Extra-Light	Peach	
Light	Orange	
Medium	Green	
Heavy	Blue	
Extra-Heavy	Plum	



#### COMBINATION WEIGHT RACKS - MODELS 5558, 5560:



- Almond coated pegboard on front of rack for (16) optional Hugger® weights.
- · (11) Pegboard safety hooks.
- (10) Dumbbell hooks on left side and (10) hooks on right side (total of 20 hooks). Dumbbells are optional.
- · Durable Black laminate finish.
- Base plate has bumper "T" molding on all four sides.
- · 3" diameter swiveling, easy-rolling casters.

#### A. MODEL 5560 Multi-purpose combination rack



SPECIAL FEATURES:

- Built-in dispensers for #5531 set of (5) REP Bands™ (see page 32). Includes scissors.
- Full view distortion-free glass mirror with ANSI "shatter stop" safety backing.

MODEL	WIDTH	DEPTH	HEIGHT
5560	34"	19"	71"

#### MODEL 5560-100 Accessorized Multi-Purpose Combination Rack



#### CONSISTS OF

(1) 5560 Rack, (1) 5581 Set of (16) Hugger® Weights, (1) 5531 Set of (5) REP Bands $^{TM}$ , (2) 5505 Sets of (10) dumbbells each

# B. MODEL 5558 COMBINATION RACK WITH WHITEBOARD

SPECIAL FEATURES:

- HPL Whiteboard is a nonmagnetic surface and resists scratching.
- 48" high whiteboard offers a large blank space that's suitable for notes, diagrams, or therapy instructions. Shelf to hold markers and eraser.
- Built-in dispensers for #5531 set of (5) REP Bands™ (see page 32). Includes scissors.


	•	,		
MODEL		WIDTH	DEPTH	HEIGHT
5558		34"	19"	71"

# MODEL 5558-100 ACCESSORIZED RACK WITH WHITEBOARD

#### CONSISTS OF

(1) 5558 Rack, (1) 5581 Set of (16) Hugger® Weights, (1) 5531 Set of (5) REP Bands $^{TM}$ , (2) 5505 Sets of (10) dumbbells each





All weights, dumbbells and bands must be ordered as accessories.







#### A. MODEL 5557 Rotating Weight Rack



- Built-in dispensers for (5) REP Bands™.
- · Hooks for (20) dumbbells.
- · Pegboard with (6) hooks for weights.
- · Stationary base plate has T-molding.

MODEL	WIDTH	DEPTH	HEIGHT
5557	20"	20"	56"

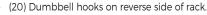
#### MODEL 5557-100 ACCESSORIZED RACK

#### CONSISTS OF

(1) 5557 Rack, (2) Sets of 5588 Hugger® Weights, (2) 5505 Sets of (10) Dumbbells each, (1) 5531 Set of (5) REP Bands<sup>TM</sup>

#### B. MODEL 5566 Econo Weight Rack





- Built-in dispensers for (5) REP Bands™.
- · Built-in compartment for weight bars.
- Black laminate finish. Base plate has T-molding.
- · (4) 3" diameter swiveling casters.

MODEL	LENGTH	DEPTH	HEIGHT
5566	30"	18"	59½"

#### MODEL 5566-100 Accessorized Rack

#### CONSISTS OF

(1) 5566 Rack, (1) 5581 Set of (16) Hugger® Weights, (2) 5505 Sets of (10) each 1 to 10 lb. dumbbells, (1) Set of 5531 Set of (5) REP™ Bands, (1) 5539 Set of (3) Weight Bars (1 lb, 2 lb, 3 lb)

All weights and dumbbells shown must be ordered as accessories





#### C. MODEL 5592 Compact Weight Rack





- · Pegboard with (11) hooks for Hugger® Weights.
- · Built-in dispensers for (5) REP Bands™.
- · Hooks to hold (20) dumbbells.
- · Storage compartment for weight bars.
- · Laminate shelves with (3) plastic storage tubs.
- Black laminate finish. Base plate has T-molding.
- · (4) 3" diameter swiveling casters.

MODEL	LENGTH	DEPTH	HEIGHT
5592	32"	24"	68"

#### MODEL 5592-100 Accessorized Rack



#### CONSISTS OF

(1) 5592 Rack, (1) 5581 Set of (16) Hugger® Weights, (2) 5505 Sets of (10) Dumbbells each, (1) 5531 Set of (5) REP Bands™, (1) 5541 Set of (5) Weight Bars, (1) 5545 Set of (6) "Soft-Ball" Hand Weights

#### WEIGHT DACKS - MODELS 5562 556%

- Durable Black laminate finish with Oak laminate door and drawer fronts.
- Almond coated pegboard with (11) safety hooks for Hugger® Weights.
- · Hooks for (20) dumbbells.
- · 3 sets of hooks for optional weight bars.
- · Built-in dispensers for optional REP Bands™.
- Full view distortion-free glass mirror with ANSI "shatter stop" safety backing.
- 32" x 32" Base plate has bumper T-molding on all 4 sides.
- · 4" dia. twin-wheel, locking casters.

#### A. MODEL 5562 Mega-rack



- · Convenient drop lid work counter with lock.
- · (3) 8" high laminate drawers on nylon rollers.
- Built-in dispenser for VELCRO® brand rolls (VELCRO® not included).

MODEL	LENGTH	WIDTH	HEIGHT
5562	32"	32"	72"

#### MODEL 5562-100 Accessorized rack

#### CONSISTS OF

(1) 5562 Mega-Rack, (1) 5581 Set of (16) Hugger® Weights, (1) 5531 Set of (5) REP Bands™, (2) 5505 Sets of (10) Dumbbells ea., (1) 5539 Set of (3) Weight Bars

#### B. MODEL 5563 "Grand Stand" Storage/Weight Rack

**FEATURES** 

- Full height 15" wide Oak laminate door with lock and self-closing Euro-hinges.
- Laminate cupboard with (5) adjustable laminate shelves.
- 3" high wire basket at top of rack holds miscellaneous supply items.

MODEL	LENGTH	WIDTH	HEIGHT
5563	32"	32"	72"*

<sup>\*75&</sup>quot; Including Wire Basket

#### MODEL 5563-100 Accessorized Rack

#### CONSISTS OF

(1) 5563 Rack, (1) 5581 Set of (16) Hugger® Weights, (1) 5531 Set of (5) REP Bands™, (2) 5505 Sets of (10) Dumbbells ea., (1) 5539 Set of (3) Weight Bars





All weights and dumbbells shown must be ordered as accessories







# A. MODEL 5569





## MULTI-PURPOSE WEIGHT/ STORAGE RACK

- Almond coated pegboard on front of rack for (16) optional Hugger® weights.
- · (11) Pegboard safety hooks.
- · (10) Dumbbell hooks on left side and (10) hooks on right side (total of 20 hooks). Dumbbells are optional.
- Durable Black laminate finish.
- Base plate has bumper "T" molding on all four
- 3" diameter swiveling, easy-rolling casters.
- Two-door storage cabinet with lock.
- Doors have 165° self-closing Euro-hinges.
- (2) Adjustable shelves and (1) fixed shelf.

MODEL	WIDTH	DEPTH	HEIGHT
5569	30"	24"	61"

#### MODEL 5569-100 ACCESSORIZED WEIGHT/ STORAGE RACK



(1) 5569 Rack, (1) 5581 Set of (16) Hugger® Weights, (2) 5505 Sets of (10) dumbbells each

(REP Resistive Exercise Bands™ must be ordered as optional accessory. See page 32.)

All weights and dumbbells shown must be ordered as accessories





#### C. MODEL 6695



## **B. MODEL 5556** MOBILE THERAPY STATION







- · Durable laminate finish.
- · Top laminate surface is 36" W x 18"D.
- · 3mm PVC edging on all exposed edges.
- · (5) High impact polystyrene 18" W drawers.
- · 18"W Oak laminate door with lock.
- · Grab-bar and durable 4" locking casters for mobile use.
- · Hooks for (10) dumbbells.
- · Almond coated pegboard with (10) 2" safety hooks for Hugger® Weights.

MODEL	LENGTH	DEPTH	HEIGHT
5556	44"	24"	42"

#### MODEL 5556-100 ACCESSORIZED RACK

#### CONSISTS OF

(1) 5556 Rack, (2) 5503 Sets of (5) Dumbbells.

(1) 5541 Set of (5) Weight Bars, (2) 5588 Sets of

(5) Hugger® Weights.

#### **C. MODEL 6695** MOBILE CABINET FOR SPLINTING AND SUPPLIES





#### · Grab-bar handle for mobility on left side.

- · Door cabinet on right with lock.
- · High impact polystyrene drawer.
- · (3) Vertical cubby sections for splinting material behind hinged door.
- · Folkstone Gray laminate.
- · Durable dowel and glue construction.
- · 4" twin-wheel locking casters.
- · Splinting pan is not included.

MODEL	LENGTH	DEPTH	HEIGHT
6695	42"	24"	31"









#### A. MODEL 8250 CABINET

SPECIAL FEATURES:

- · Includes upper dispenser for optional REP Bands $^{\text{TM}}$ .
- (2) 10-hook metal wire racks on both interior sides to hold (20) optional dumbbells.
- Almond-coated pegboard panel on inside back to hold (16) optional Hugger® Weights. Includes (11) pegboard hooks.
- 3mm PVC high-impact edging on all door fronts.

MODEL	WIDTH	DEPTH	HEIGHT
8250	32"	22"	78"

#### MODEL 8250-100 Accessorized Cabinet

#### CONSISTS OF

(1) 8250, (2) 5505 Sets of (10) Dumbbells each (1 to 10 lbs), (1) 5581 Set of (16) Hugger® Weights, (1) 5531 Set of (5) REP Bands™

#### **B. MODEL 8251 CABINET**

SPECIAL FEATURES:

 Includes (8) plastic storage tubs (12" x 14" x 4" high) and adjustable laminate shelves.

MODEL	WIDTH	DEPTH	HEIGHT
8251	32"	22"	78"

## **COMMON FEATURES**

THERA-WALL™ THERAPY STORAGE SYSTEM



- MIX & MATCH Modular System.
   Order 1, 2, 3, 4 or more cabinets to fill any wall space.
- Each oak laminate cabinet module is 32" wide x 22" deep x 78" high and is equipped with (2) Oak laminate hinged locking doors.
- Modular cabinets must be secured to the wall and can be detached and moved if necessary. Wall fasteners not included.
- 3mm PVC high-impact edging on all door fronts

#### C. MODEL 8252 CABINET

SPECIAL FEATURES:

- Includes storage bin for optional weight bars and space for canes and crutches.
- Almond pegboard back is equipped with (11) pegboard safety hooks for misc. items.

MODEL	WIDTH	DEPTH	HEIGHT
8252	32"	22"	78"

#### MODEL 8252-100 Accessorized Cabinet

#### CONSISTS OF

(1) 8252, (1) 5541 Set of (5) Weight Bars.

#### D. MODEL 8253 CABINET

SPECIAL FEATURES:


- · (3) Laminate storage drawers behind doors.
- · (3) Laminate adjustable shelves.

MODEL	WIDTH	DEPTH	HEIGHT
8253	32"	22"	78"











#### **C. POSITIONING PILLOWS**



- · Firm high-density urethane foam with vinyl sewn covering.
- Color for the positioning pillows is Medium Blue.

МО	DEL TYPE	LENGTH	WIDTH	HEIGHT
III O	J		***************************************	III EIGIII
33	Cube	12"	8"	3"
34	Cube	12"	8"	6"
36	20° Wedge	18"	24"	6"
37	20° Wedge	32"	20"	12"
38	Cube w/40° edg	e 32"	10"	12"
39	Cube w/40° edge	e 32"	20"	12"

#### D. MODELS 41, 42, 43 "ANTI-SLIP" POSITIONING BOLSTERS



- · Firm high-density urethane foam with Medium Blue vinyl cover.
- Bolsters have "anti-slip" bottom surface that stays in place on mats or tables.

МО	DEL TYPE	LENGTH	WIDTH	HEIGHT
41	45° Wedge	16"	8"	8"
42	Half-round	17"	8"	7"
43	20° Wedge	32"	20"	12"

#### **E. MODEL 3003 MULTI-FUNCTION TWIN WEDGE SET**



- · Two "twin" high-density urethane foam wedges covered in Medium Blue vinyl.
- Each 20" x 20" x 10"H wedge has VELCRO® brand fasteners so wedges can be attached back-to-back or put together as a cube.
- Wedges can also be used separately for head, leg or knee support.

MODEL	WIDTH	LENGTH	HEIGHT
3003	20"	20"	10"

"CHOICE LINE™" AIR-LIFT STOOLS MODELS 2153, 2157:

- · Hand operated air-spring pneumatic height adjustment.
- 16" diameter seat, 3 ½" thick foam.
- · (5) 2" twin wheel black nylon casters.
- · Durable 5-leg, black composite base.

COLORS: (SEE INSIDE FRONT COVER)

**Upholstery** - 10 Pro-Form™ vinyl colors

#### A. MODEL 2153 **ECONOMY AIR-LIFT STOOL**





SPECIAL FEATURES:

· Single lever height control handle.

MODEL	DIAMETER	HEIGHT	
2153	16"	20"- 27"	
2153-S	16"	17"- 22"	

#### **B. MODEL 2157 ECONOMY AIR-LIFT STOOL**





SPECIAL FEATURES:

· 360° circular ring control handle.

MODEL	DIAMETER	HEIGHT	
2157	16"	20"- 27"	
2157-S	16"	17"- 22"	





FOR MODELS 2116, 2151, 2153, 2157

- Debossed Logo Only available in PROFORM vinyl.

A900 - 6" plate for stool top debossing (required)



control handle.



Scan for more information



250 LBS

6" Logo Stool Top

#### C. MODEL 2116 **REVOLVING STOOL**







- (4) 2" twin wheel black nylon casters.
- · Rotate stool top to adjust height.
- · Choice of (10) Pro-Form™ vinyl colors.

MODEL	DIAMETER	HEIGHT
2116	16"	18"- 24"

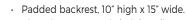
#### D. MODEL 2151 **HEAVY-DUTY AIR-LIFT STOOL**

· Durable aluminum 5-leg base.

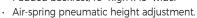








E. MODEL 2156-707



- · 360° circular ring control handle.
- · Durable 5-leg, black composite base.
- · 16" diameter seat, 3 ½" thick foam.
- · (5) 2" twin wheel black nylon casters.
- · Black vinyl upholstery.

MODEL	DIAMETER	HEIGHT
2156-707	16"	20" - 27"

#### HEIGHT MODEL DIAMETER 2151 16" 20"-24"

16" diameter seat. 3 ½" thick foam seat.

· (5) 2 ½" twin wheel gray nylon casters.

· Heavy-duty 400 lb. weight capacity.

· Choice of (10) Pro-Form™ vinyl colors.

#### C. MODEL 2116



#### D. MODEL 2151







BARIATRIC FOOT STOOLS — MODELS 2018, 2038







- · Heavy duty 1000 lbs. weight capacity.
- Durable, maintenance-free, powder-coated Silver tone finish.
- Footprint of anti-tip base is 25" x 20".

#### **A. MODEL 2018 BARIATRIC XL SAFE STEP**

SPECIAL FEATURES:

- · Light weight for easy use ONLY 6 ½ lbs.
- · All-aluminum welded construction with anti-tip wide base.
- · Anti-slip treaded, extra-large 19" x 15" x 8"H platform with rubber angled leg tips.
- · MRI SAFE...non-ferrous and non-magnetic.

MODEL	LENGTH	WIDTH	HEIGHT
2018	19"	15"	8"



#### **B. MODEL 2038** BARIATRIC XL SAFE STEP WITH HANDRAIL

SPECIAL FEATURES:

- · Weighs only 10 ½ lbs. for ease of use.
- Heavy duty tubular aluminum 15" x 19" x 8" high platform with unique anti-tip design.
- 36" high sturdy steel safety handrail snaps in without tools.
- Anti-slip gripper strips & rubber angled leg tips.

MODEL	LENGTH	WIDTH	HEIGHT
2038	19"	15"	36"*

\*Platform is 8" high

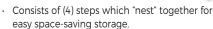


#### **C. MODEL 2410 NESTED FOOTSTOOLS**









- · Nested footstools are useful for stepping, crawling or climbing activities.
- · Durable Oak laminate wood construction with non-slip matting.

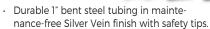
MODEL	LENGTH	WIDTH	HEIGHT
2410 (closed)	20"	16"	8"
Stool Sizes:	20"	16"	8"
	18"	14"	6"
	14"	12"	4"
	12"	9"	2"

#### **D. MODEL 2010 BARIATRIC FOOTSTOOL**









- 9" high non-skid "anti-slip" ribbed platform.
- · Legs are cross-braced to accommodate up to 500 lbs.

MODEL	LENGTH	WIDTH	HEIGHT
2010	14"	10"	9"

#### E. MODEL 1310 **BALANCE ACTIVITY PLATFORM**







- · Adjustable height 3' stainless steel handrails.
- · Black high-pressure laminate with safety treads.

MODEL	WIDTH	DEPTH	HEIGHT
1310	36"	36"	28"-41"





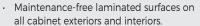




PROTEAM CARTS -SERIES A9014, A9015, A9016, A9017:







- · Top laminate surface: 23" W x 18" D.
- · All cabinets have 3mm PVC edging
- High impact polystyrene drawer interiors with rounded inside corners.
- 4" satin finish wire drawer pulls with oak cabinet, or black nylon wire pulls with gray cabinet.
- 2 ½" twin wheel hooded swivel nylon casters.

#### COLORS: (SEE INSIDE FRONT COVER)

Laminate - 346 Natural Oak or 5904 Wild Cherry (A9014/A9015 Only). 927 Folkstone Gray & 5904 Wild Cherry available for contract/special orders

#### A. SERIES A9014 Proteam mega cart

SPECIAL FEATURES:

• (1) 5 1/2" drawer & (1) adjustable shelf.

MODEL	WIDTH	DEPTH	HEIGHT
A9014-346	24 ½"	18 ¾"	32 ½"
A9014-5904	24 ½"	18 ¾"	32 ½"

#### C. SERIES A9016 Proteam Monster Cart

SPECIAL FEATURES:

· (2) 5 ½" drawers & (1) adjustable shelf.

MODEL	WIDTH	DEPTH	HEIGHT
A9016-346	24 ½"	18 ¾"	38"

#### B. SERIES A9015 Proteam mega cart

SPECIAL FEATURES:

(1) 5 ½" drawer, (2) hinged doors &
 (1) adjustable shelf.

MODEL	WIDTH	DEPTH	HEIGHT
A9015-346	24 ½"	18 ¾"	32 ½"
A9015-5904	24 ½"	18 ¾"	32 ½"

#### D. SERIES A9017 Proteam Monster Cart

SPECIAL FEATURES:

(2) 5 ½" drawers, (2) hinged doors &
 (1) adjustable shelf.

MODEL	WIDTH	DEPTH	HEIGHT
A9017-346	24 ½"	18 ¾"	38"



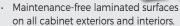






GAME READY™ CARTS -A9022, A9023





- All cabinets have 3mm high impact PVC edging for increased durability.
- Drawer features 1" opening for easy hose storage and high impact polystyrene interior with rounded inside corners for easy cleaning.
- Grommets on top rear and back for easy electrical cord access.
- · 4" satin finish wire drawer pulls.
- 2 ½" twin wheel hooded swivel nylon casters

#### COLORS:

Laminate - 346 Natural Oak or 909 Black



## A. MODEL A9022 Game ready™ cart



SPECIAL FEATURES:

- · Designed to hold two Game Ready™ units.
- Top surface measures 17" width by 21 ½" depth.
- · 4" drawer measures 15 ½" width by 14 ½" depth.
- Bottom pull out features 3 drying racks for Game Ready™ sleeves.

MODEL	WIDTH	DEPTH	HEIGHT
A9022-346	18 ½"	22 ¾"	38 ½"
A9022-909	18 ½"	22 ¾"	38 ½"

## B. MODEL A9023 Game Ready™ Mega Cart



SPECIAL FEATURES:

- Designed to hold two Game Ready<sup>™</sup> units or one Game Ready<sup>™</sup> unit and modality.
- Top surface measures 23" width by 21 ½" depth.
- 4" drawer measures 21 ½" width by 14 ½ depth.
- Bottom pull out features 4 drying racks for Game Ready™ sleeves.

MODEL	WIDTH	DEPTH	HEIGHT
A9023-346	24 ½"	22 ¾"	38 ½"
A9023-909	24 ½"	22 ¾"	38 ½"



#### C. MODEL 8728 Treatment cabinet





- · Sail White high pressure laminate top.
- · (1) Laminate drawer on nylon rollers.
- All-laminate interiors with (1) adjustable shelf. **Laminate** - 346 Natural Oak or 927 Folkstone

ninate – 346 Natural Oak or 927 Folkst Gray.

MODEL	WIDTH	DEPTH	HEIGHT
8728-346	30"	16"	30"
8728-927	30"	16"	30"

SMART CARTS™ & BEDSIDE CABINETS— MODELS 9018, 9029, 9038:







- Top laminate surface: 17" W x 17 ½" D.
- · All cabinets have 3mm high impact edging.
- · Easy clean polystyrene drawer interiors with rounded inside corners.
- · 4" satin finish wire drawer pulls with Oak cabinet, or Black nylon wire pulls with Gray
- · 2½" twin wheel hooded swivel nylon casters on all mobile models.
- · Ships fully assembled.

#### COLORS:

Laminate - Natural Oak or Folkstone Gray. Optional 5904 Wild Cherry & 7909 Fusion Maple (9038-20 Only)

#### A. MODEL 9038-20-346





Close up of 3mm edging.

#### **CARTS & CABINETS** NOW STANDARD WITH 3MM EDGING

- · High impact edging for increased product durability.
- · All edges are trimmed and buffed which eliminates sharp corners.
- All finished edges are 3mm and will not peel.



# D. MODEL 9210





# **MOBILE COMPUTER WORKSTATION**

- · Portable and efficient mobile workstation with adjustable height top.
- Pneumatic Lift with 360° ring hand control.
- · 3mm edging for hi-impact & hi-durability.
- Durable 5-leg, black composite base with locking casters.
- · Non-rotating work surface.
- · 2" drawer with 3mm high impact edging.
- · Plenty of space for portable electronics and equipment.
- · 8" height extender available Part 9211 (height 33"-43")

Laminate - Natural Oak, Folkstone Gray, Wild Cherry

MODEL	WIDTH	DEPTH	HEIGHT
9210-346	22"	20"	25"-35"
9210-927	22"	20"	25"-35"
9210-5904	22"	20"	25"-35"



#### A. MODEL 9038-20 **MOBILE CABINET**

SPECIAL FEATURES:

· (2) 5 ½" drawers & (1) 8 ½" deep drawer.

MODEL	LENGTH	WIDTH	HEIGHT
9038-20-346	18 ½"	18 ½"	30"
9038-20-927	18 ½"	18 ½"	30"
9038-20-5904	18 ½"	18 ½"	30"
9038-20-7909	<b>)</b> 18 ½"	18 ½"	30"

#### B. MODEL 9029-24 MOBILE CART

SPECIAL FEATURES:

- · Accommodates EKG or compact modality equipment.
- · Available only in Folkstone Gray.
- · Drop lid door & open storage.

MODEL	LENGTH	WIDTH	HEIGHT
9029-24-927	18 ½"	18 ½"	30"



# MODEL 9018-20 MOBILE CABINET (not shown)

SPECIAL FEATURES:

- · (1) 5 1/2" drawer & (1) hinged door.
- Includes (1) 11 ½" deep adjustable shelf.

MODEL	LENGTH	WIDTH	HEIGHT
9018-20-346	18 ½"	18 ½"	30"
9018-20-927	18 ½"	18 ½"	30"

#### C. MODEL 9029-8 **MOBILE CABINET**

SPECIAL FEATURES:

- · (1) 5 ½" drawer
- Open storage.

		HEIGHT
18 ½"	18 ½"	30"
18 ½"	18 ½"	30"
	10 72	10 /2 10 /2

#### C. MODEL 9029-8-927





# PROTEAM



3<sub>mm</sub>



TALL STORAGE CABINETS -MODELS 8154, 8248-84:

- · All laminate dowel and glue wood construction. Shipped fully assembled.
- · Easy to clean laminate on all exterior and interior surfaces.
- · Adjustable laminate shelves.
- · Satin finish wire pulls.
- · Cabinets & lockers must be secured to the wall and can be detached and moved if necessary. Wall fasteners not included.

#### COLORS: (SEE INSIDE FRONT COVER)

Laminate - 346 Natural Oak, 927 Folkstone Gray, 5904 Wild Cherry

#### C. MODELS A9590, A9594 **PRO-LOCKERS**

- 3<sub>mm</sub> · Dowel and glue oak laminate wood
- · Foot locker with vented storage and hinged laminate seat (upholstered on A9594) with hasp for padlock.

construction with 3mm high-impact edging.

- Double prong clothes hooks.
- Chrome clothes rod on A9590 only.
- Cabinets & lockers must be secured to the wall and can be detached and moved if necessary. Wall fasteners not included.
- Can be manufactured to be ADA compliant.
- Quantity discount available for large orders.

MODEL	WIDTH	DEPTH	HEIGHT
A9590	32"	22"	78"
A9594	18"	24"	78"

MODELS A9590, A9594

A9591 – Locking Security Door (for A9590) A9595 – Locking Security Door (for A9594)

#### A. MODEL 8248-84 **DOUBLE DOOR STORAGE CABINET**

SPECIAL FEATURES:

- · (2) doors and (8) adjustable shelves.
- · (4) laminate drawers on nylon rollers.
- Durable, 5 knuckle institutional hinges.
- Optional Lock (1 Door) or Lock-Bolt (2 Doors) available

(2 D0013) availe	JDIC.		
MODEL	WIDTH	DEPTH	HEIGHT
8248-84-346	48"	23"	76"
8248-84-927	48"	23"	76"
8248-84-5904	48"	23"	76"

#### **B. MODEL 8154** SINGLE DOOR STORAGE CABINET

SPECIAL FEATURES:

- · (1) door and (5) adjustable shelves.
- Durable, 5 knuckle institutional hinges.
- Optional Lock available.

MODEL	WIDTH	DEPTH	HEIGHT
8154-346	24"	23"	76"
8154-927	24"	23"	76"
8154-5904	24"	23"	76"





### C. MODELS A9590, A9594 Shown with optional locking



**CONTACT US ABOUT CUSTOM LOCKER** CONFIGURATIONS



#### PRO-LINE™ PROFESSIONAL CABINETS:



- · Neutral color all-laminate interiors.
- · All cupboards (except sink) have (1) adjustable laminate shelf.
- · 4" Satin finish wire pulls.
- · Self-closing laminate drawer slides with nylon rollers and positive stops.

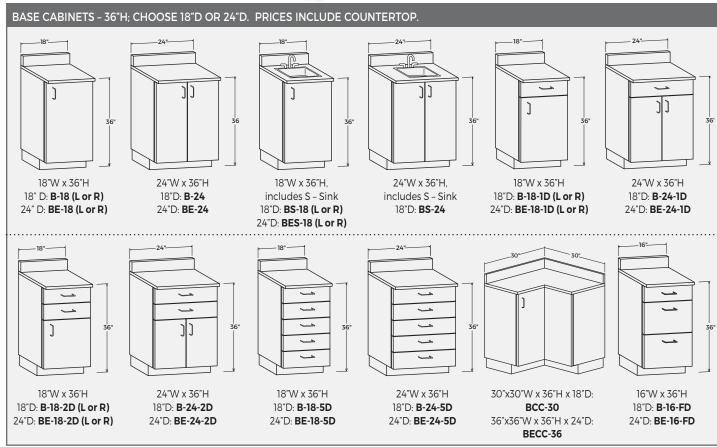
3<sub>mm</sub>

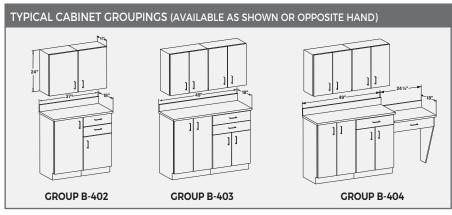
- · Doors have concealed, self-closing 110° 3-Way adjustable Euro-Hinges.
- · All doors and drawer fronts have 3mm high impact edging.
- · All medical cabinets are "No Cancel/No Return."

#### COLORS: (SEE COLOR CHART THIS PAGE)

**Cabinet** - Folkstone Gray, Natural Oak or Wild Cherry laminate on all exposed surfaces including sides.

**Countertop** - Folkstone Gray square-edged top or choice of eight high pressure laminates with matching 3mm PVC edging.



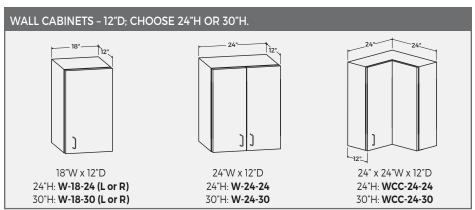


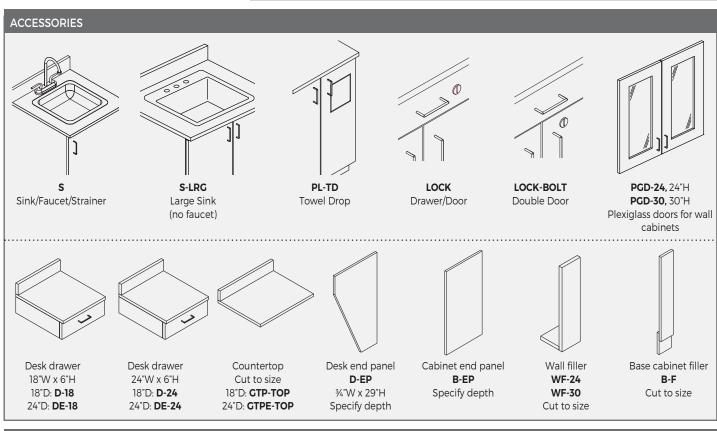
IF SINGLE DOOR CABINET, YOU MUST SPECIFY DOOR HINGE "R" (RIGHT SHOWN) OR "L" (LEFT). ALL COUNTERTOPS HAVE ½" OVERHANG EACH END. SEND SKETCH AND DIMENSIONS WITH ORDER.

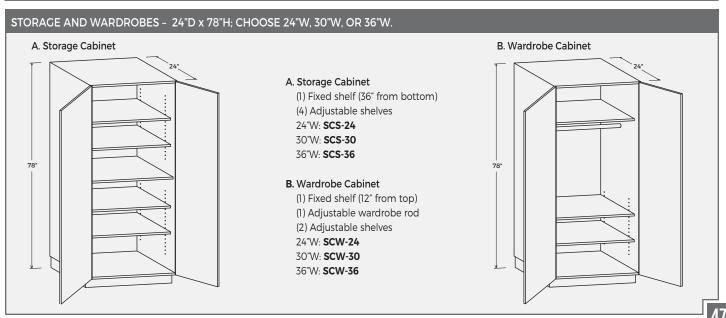


# PRO-LINE™ CABINETRY

Price includes enough countertop to cover each base cabinet. Order GTP-TOP below for extended countertops. Must specify hinging on (1) door cabinets: R = Right Hinged / L = Left Hinged. Cabinet selection and countertop size can be varied to suit your needs. Groups are available as shown or opposite hand. All groups available with optional S sink. (Please specify on order.)







#### A. MODEL GLR-B4 FREE-STANDING CABINET UNIT

FEATURES:

- · (5) 24" wide Drawers on nylon rollers.
- · (1) 24" wide storage Door section with adjustable shelf.
- · 36" high Countertop surface.
- (2) 24" wide x 10" deep upper solid door cupboards each with (1) adjustable shelf.

•			
MODEL	LENGTH	DEPTH	HEIGHT
GLR-B4	491/2"	18"	77"

#### B. MODEL GLR-A1 FREE-STANDING UNIT WITH SINK

FEATURES:

- · (2) 24" wide Drawers with Doors below.
- · (1) 24" wide Door section with shelf.
- · 36" high Countertop surface.
- · (4) Upper Framed Acrylic Doors.
- · (2) Upper 10" deep cupboards with shelf.
- · Stainless Steel Sink (10"x12"x5") and Faucet.

MODEL	LENGTH	DEPTH	HEIGHT
GLR-A1	49½"	18"	77"





#### **CABINETRY INSTALLATIONS**













# PROTEAM



### 130 Union Street Northvale NJ 07647

P. 201-767-0255 | F. 877-7FREEFAX

info@hausmann.com | www.hausmann.com